Utah College Admissions Information



































Click on the College logo for more information about each school.

- 67% White
- 13% Hispanic
- 7% Asian
- 13% other
- 54% male
- 46% female
- 74% full time students

University of Utah https://www.utah.edu/


Profile of Freshman Class

- 23,789 undergraduate population
- 76%: admittance rate
- 4,256: total new freshmen
- ACT score 22-29
- 3.42-3.92 Average GPA

University of Utah

Tuition and Estimated Costs

- \$29,215 (out-of-state)
- \$9,222 (in-state)



Class of 2018 Applicants

- 4256 first time freshmen enrolled
- 67% students are in state
- 94% of freshmen are full time students

Application Process

- Application with \$55
 Application fee
- 2. SAT or ACT scores
- 3. High School transcript
- 4. You can apply online: https://admissions. utah.edu/apply/

Deadlines

- Fall April 1
- Spring Nov. 15
- Summer March 15

- 86% White
- 6% Hispanic
- 2% Asian
- 53% Female
- 47% Male
- 77% Utah residents
- 24,880 undergraduate students

Utah State University https://www.usu.edu/

Profile of Freshman Class

- 15,555 applicants
- 89.1% acceptance rate
- 5,440 total new freshmen
- 17 minimum ACT score
- 2.5 minimum high school GPA

Utah State University

Tuition and Estimated Costs

- \$21,505 (out-of-state)
- \$7,424 (in-state)



Class of 2018 Applicants

- 24,880 students enrolled
- 15,555 freshman applicants
- 56% students are in state

Application Process

- Application with \$50
 Application fee
- 2. SAT or ACT scores
- 3. High School transcript
- .. You can apply online:

 https://www.usu.edu/admissions/apply/

Deadlines

Freshman priority application deadline: March 1st Freshman regular application deadline: August 1st

- 95%: United States
- 5%: International
- 105 Countries represented
- 50 States represented
- 35%: Utah
- 11%: California
- 5%: Idaho
- 5%: Arizona
- 5%: Texas

Brigham Young University https://www.byu.edu/

Profile of Freshman Class

- 13,707: applicants
- 53.4%: admittance rate
- 5,440: total new freshmen
- 29.5: average ACT score
- 3.86: avg. high school GPA

Brigham Young University

Tuition and Estimated Costs

- \$2810 per semester member of church
- \$5620 per semester nonmember



Class of 2018 Applicants

- 13,707 students applied
- 5,440 students enrolled
- 56% students are in state
- 567 students enrolled in Honors College

Application Process

- 1. Application with \$35 Application fee
- 2. SAT or ACT scores
- 3. High School transcript
- 4. You can apply online: https://www.churchofjesuschrist.org/church-education/apply-to-church-

schools?lang=eng

Deadlines

Freshman priority deadline for spring, summer, and fall 2020 is November 1:

Regular deadline is December 16

- Students come from 29 Utah counties, 48 states, and 46 nations.
- 6,015 high school students are enrolled in concurrent enrollment at WSU.
- 54% female 46% male
- 75% white
- 10% Hispanic

Weber State University https://www.weber.edu/

Profile of WSU Students

- 92% of students are Utah residents
- 42% students are full time
- 58% students are part time
- 79% of students have jobs

Weber State University

Tuition and Estimated Costs

- \$15,637 (out-of-state)
- \$5,850 (in-state)



Class of 2018 Students

- 26,000 students
- 3.0 minimum GPA
- 100% acceptance rate

Application Process

- Application with \$30
 Application fee
- 2. SAT or ACT scores
- 3. High School transcript
- Writing sample
- 5. Three letters of recommendation
- 6. You can apply online:

https://weber.elluciancrmrecruit.com/ Admissions/Pages/Welcome.aspx

Deadlines

Fall - June 19 Spring - Oct. 30 Summer - Dec. 11

- 47% women
- 53% men
- 50% full time students
- 90% residents

Utah Valley University https://www.uvu.edu/

Profile of Freshman Class

Average ACT score 22 Average high school GPA 3.31

Utah Valley University

Tuition and Estimated Costs

- \$5350 In State Tuition
- \$15690 Out of State Tuition



Class of 2018 Applicants

- 88% acceptance rate
- 39,931 student enrollment

Application Process

- Application with \$35Application fee
- . SAT or ACT scores
- 3. High School transcript
- 4. You can apply online:

https://uvu.edu/admissions/

Deadlines

- Fall Aug. 1
- Spring Dec. 1

- Male 42%
- Female 58%
- White: 77%
- Black: 2%
- Hispanic 6%
- Asian 1%
- Students over 25 years old: 28%
- Part time students 9%

Southern Utah University https://www.suu.edu

Profile of Freshman Class

Average ACT Score 23 Average high school GPA 3.5 Acceptance rate 72%

Southern Utah University

Tuition and Estimated Costs

- \$20,586 (out-of-state)
- \$6,770 (in-state)



Class of 2018 Applicants

- Total undergraduate Population-10,196
- Acceptance Rate: 72%

Application Process

- Application with \$35
 Application fee
 - SAT or ACT scores
- High School transcript
- 4. You can apply online:

https://www.suu.edu/apply.html

Deadlines

- Fall July 1
- Spring Nov. 15

44% men 56% women 76% white 15% Latino 2% Black

Dixie State University www.dixie.edu

Profile of Freshman Class

100% acceptance rate Average ACT Score 19 Average GPA 3.26

Dixie State University

Tuition and Estimated Costs

- \$4840 In-state tuition
- \$13,856 Out of state tuition



Class of 2018 Applicants

- 9,673 student population
- 100% Acceptance rate

Application Process

- Application with \$35Application fee
- . SAT or ACT scores
- High School transcript

You can apply online:

https://apply.dixie.edu/apply/

Deadlines

August 15th

- 71% white
- 10% Hispanic
- 56% female
- 44% male

Westminster College https://www.westminstercollege.edu/


Profile of Freshman Class

Undergraduate Enrollment 2030 Average ACT Score 19

Westminster

Tuition and Estimated Costs

\$34,000 per year



Class of 2018 Applicants

Student Population 2, 477 Acceptance Rate 84%

Application Process

- Application with \$35
 Application fee
 - . SAT or ACT scores
- High School transcript

You can apply online:

https://www.westminstercollege.edu/undergraduate/how-to-apply

Deadlines

Freshman priority deadline is February 1st April 1st is final application deadline.

- 55% female
- 45% male
- 59% full time students
- 85% White

5% Hispanic

Snow College www.snow.edu

Profile of Freshman Class

- Minimum GPA 2.0
- Minimum ACT score 16

Snow College

Tuition and Estimated Costs

- In State \$3,592
- Out of state \$12,070



Class of 2018 Applicants

- Student Population-5100
- Acceptance Rate-100%

Application Process

- 1. Application with \$30 Application fee
- 2. SAT or ACT scores
- 3. High School transcript
- 4. You can apply online:

https://www.snow.edu/admissions/apply.html

Deadlines

Enrollment deadline is the first day of the semester to which you are applying.

75% white 11% Hispanic 26% full time 48% male 52% female

Salt Lake Community College https://www.slcc.edu/

Profile of Freshman Class

ACT score 18 No minimum GPA requirement

Salt Lake Community College

Tuition and Estimated Costs

- \$3690 In state tuition
- \$11,728 Out of state tuition



Class of 2018 Applicants

- 33,420 students
- 100% acceptance rate

Application Process

- Application with \$35
 Application fee
- 2. SAT or ACT scores
- 3. High School transcript
- 4. You can apply online:

https://slccbruins.force.com/ERx_Form s__Portal_Register

Deadlines

Summer term-April 1 Fall term-June 1 Spring term-November 1

62% of students are full time 64% white 13% hispanic

Provo College https://www.provocollege.edu

Programs Offered

BSN Nursing RN-BSN Program Medical Assisting Program Physical Therapist Assistant Program

Provo College

Tuition and Estimated Costs

\$13,516 in and out of state tuition



Class of 2018 Applicants

372 students

Application Process

- Apply online
- High School transcript and ACT score
- 3. Interview with an Admissions Representative

https://www.provocollege.edu/admissions/#gs_form_anchor

Deadlines

Summer-June 30 Fall-September 15 Winter-November 15 Spring-January 30

Programs Offered

- Business & Technology
- Construction
- Health Professions
- Manufacturing
- Service Professions
- Transportation

Davis Technical College https://www.davistech.edu/

School Information

92% placement rate 100% licensure rate 78% completion rate

Davis Technical College

Tuition and Estimated Costs \$4600 a year



Student Information

Most students attend while still in high school. Adults with a high school degree can attend as well.

Application Process

- Complete an on-line admissions application,
- . Take the admissions assessments,
- 3. Visit Student Services to set up a class schedule

https://portal.davistech.edu/Portal/Student/Application

Deadlines

Students can apply throughout the school year.

60% white 21% Hispanic 63% female 37% male

Stevens Henager College https://www.stevenshenager.edu/

Degrees Offered

Associates

Bachelors Masters


Healthcare

Business

Technology

Stevens Henager College

Tuition and Estimated Costs \$16,968



Class of 2018 Applicants

- 72 enrolled students
- Open admission policy
- No reported ACT scores or GPA requirements

Application Process

- 1. Schedule a visit
- Meet with a financial advisor
- Meet with Admissions Consultant
- . Campus Tour
- Develop Personalized Financial Plan
- Meet with the Director of Admissions

Deadlines

Classes begin throughout the year.

69% female 31% male 63% white 13% Hispanic

Eagle Gate College https://www.eaglegatecollege.edu/

Programs Offered:

- Bachelors degree Nursing
- Master of Science in Nursing Administration and Leadership
- Medical Assisting

Eagle Gate College

Tuition and Estimated Costs \$15,960



Class of 2018 Applicants

Total enrollment 249 Open Admission Policy

Application Process

Interview with an admissions representative

Fill out Admissions Form

https://www.eaglegatecollege .edu/admissions/#gs_form_a nchor

Deadlines

Student Programs

- · Real Estate
- Business
- Computers
- Software
- Construction
- Transportation
- · Creative Development & Style
- Food Services
- Health
- Dental
- Manufacturing
- Public Services

Bridgerland Technical College https://btech.edu/

Bridgerland Technical College

Tuition and Estimated Costs \$3280



Class of 2018 Applicants

- 1092 students
- Open enrollment policy-no GPA or ACT requirements

Application Process

- 1. Choose your program
- Fill out admission form
- 3. Entrance Assessment
- Meet with a student services representative
- 5. Sign up for financial aid (if applicable)

Deadlines

Programs Offered

Apprenticeship
Automotive Technology
Culinary Arts
Computers
Cosmetology
Emergency Healthcare
Healthcare
Manufacturing
Transportation
Welding

Mountainland Technical College https://mtec.edu/

Profile of Freshman Class

51% male 49% female

82% graduation rate

Mountainland Technical College

Tuition and Estimated Costs



Class of 2018 Applicants

- 2.555 students
- Open admission policy

Application Process

- 1. Choose your program
- 2. Apply https://mtec.edu/
- 3. Take entrance exam
- 4. Meet with counselor
- 5. Financial Aid
- 6. Register, Pay fees, tuition (\$40 admission fee)
- v. Visit Bookstore

Deadlines

Each program has it's own deadlines and eligibility requirements.

- 53% male
- 47% female
- 99% LDS
- 45% returned missionaries
- 65% full time

LDS Business College https://www.ldsbc.edu/


Profile of Freshman Class

- 100% acceptance rate
- No minimum ACT requirement

LDS Business College

Tuition and Estimated Costs

\$3240 for church members \$6880 for nonmembers



Class of 2018 Applicants

• 2200 Students

Application Process

- Application with \$35
 Application fee
- 2. SAT or ACT scores
- 3. High School transcript
- 4. You can apply online:

https://www.ldsbc.edu/apply

Deadlines

Fall-September 1st Winter-December 15th Spring-April 1st

GENERAL ADMISSIONS INFORMATION

- If you are taking or have taken Dual Enrollment courses at a technical school, you must have your official transcript from that school sent with your application.
- To send your official transcript to colleges you have applied to, please contact your advisory teacher.